

 \equiv

12 minute read

Q

January 20, 2022 · 2:02 PM EST Last Updated 12 days ago

Asian Markets

LIVE MARKETS Lower your expectations (and your tech valuations)

Reuters



Summary

Major U.S. indexes up, but well off highs; Nasdaq up >1%

All major S&P sectors green: tech leads

Dollar ~flat; gold edges up; crude little changed, bitcoin rises

U.S. 10-Year Treasury yield dips to ~1.84%

Jan 20 - Welcome to the home for real-time coverage of markets brought to you by Reuters reporters. You can share your thoughts with us at **markets.research@thomsonreuters.com**

LOWER YOUR EXPECTATIONS (AND YOUR TECH VALUATIONS) (1345 EST/1845 GMT)

With a number of rate hikes from the Federal Reserve on the horizon, what does this mean for the megacap technology companies that have been responsible for much of the U.S. equity market bull run of the past year?

Register now for FREE unlimited access to Reuters.com

Register

Investors will need to rethink their valuations of the biggest tech companies, which have "got ahead of fundamentals," according to Ryan Jacob, chief investment officer of Jacob Asset Management who manages the Jacob Internet Fund.

Jacob notes that most large tech stocks have traded around 20 times earnings before interest, taxes, depreciation, and amortization (EBITDA), but this will require adjusting as interest rates rise and valuations catch up.

"We think multiples could drop 20% to 30% as the year progresses, which means growth will have to pickup the slack, which will be tough," he told the Reuters Global Markets Forum.

Similarly, Richard Saperstein, chief investment officer, Treasury Partners says equity market investors should lower their expectations for 2022.

"There will likely be little to no multiple expansion in 2022," said Saperstein.

With that in mind, Jacob says this could be a good time to buy the dip in small and mid-cap stocks, which have currently fared somewhat worse than their large cap counterparts.

Invesco's S&P SmallCap Information Tech ETF **(PSCT.O)** has dipped more than 8% since the start of 2022. The popular QQQ ETF **(QQQ.O)** that tracks the Nasdaq 100 **(.NDX)**, is down about 7%.

"Small (and) mid cap tech should fare much better as their growth rates can overcome some multiple compression that is likely if rates rise," Jacob added.

(Lisa Mattackal)

REELING STOCKS MAY BE OVER-REACTING, IF INFLATION RELAXES (1330 EST/1830 GMT)

Given prospects for tighter monetary policy, stock and bond markets have been thrown for a loop this year.

Indeed, according to Jack Ablin, chief investment officer and founding partner at Cresset, the recent bond rate spike prompted nervous equity investors to hit the "sell" button. This because

investors fear higher prices will force the Fed to abandon the easy money policies that have benefited equity risk takers over the last decade.

As Ablin sees it, investors are concerned higher rates and tighter financial conditions will stoke valuation compression, in effect undoing much of the Fed's decade-long largesse. In the worst-case scenario, if the Fed were to attempt to extinguish runaway inflation by, in effect, reversing 10 years' worth of monetary accommodation this year, Cresset estimates that the S&P 500 could collapse 30%, back to pre-pandemic levels.

"Through the lens of valuation and inflation, history suggests that our current inflation rate corresponds to a trailing PE ratio of less than 15x, about 40 per cent below current levels. We need inflation to gravitate toward two per cent to maintain current valuations. Given current trends, we think that is possible."

(Terence Gabriel)

ROCKY START FOR U.S. STOCKS, HSBC RECOMMENDS HIDING IN CHINA (1238 EST/1738 GMT)

HSBC cut its overweight rating on U.S. stocks and suggested looking at emerging markets "to hide out in the meantime."

The analysts particularly recommended China given that it is in a different stage of the growth and liquidity cycle.

While investors are betting on the U.S. Federal Reserve and other major central banks to start raising rates, China cut its benchmark mortgage rates on Thursday, following a surprise cut to the central bank's rate for one-year medium-term loans on Monday, underscoring its diverging monetary and economic picture. **read more**

On the U.S. front, HSBC is worried that rising real interest rates could pressure stocks and lead to a toxic mix for risk assets.

"The combination of disappointing global activity, inflation peaking and hawkish central banks could quite likely result in an environment of falling breakevens and higher real rates in the next six to twelve months in our view," HSBC strategist Max Kettner wrote in a note.

https://www.reuters.com/markets/asia/live-markets-lower-your-expectations-your-tech-valuations-2022-01-20/

Nevertheless, HSBC retained its preference for risky assets and is not cutting exposure to them as sentiment and positioning remains too downbeat.

The analysts also reversed HSBC's underweight rating on eurozone equities, praising UK equities that have benefited from the performance by commodities, particularly oil, in the past two months.

(Bansari Mayur Kamdar) *****

DON'T FEAR THE FED HIKES (1209 ET/1709 GMT)

With stocks off to a sluggish start to the year, in large part due to inflation worries and the anticipated tightening of monetary policy by the Federal Reserve to combat the rising prices, Scott Wren, senior global market strategist at Wells Fargo Investment Institute notes investors shouldn't be that rattled by rising rates.

Wren points out that the S&P 500 **(.SPX)** is still down less than 5% from its January 3 record and hasn't seen a meaningful pullback in the past 18 months, having not touched its 200-day moving average since June 2020, which might make the recent downside volatility feel worse to many market participants.

But even with the Fed largely expected to begin hiking rates at its March meeting, Wren points out that equities can respond positively to a rate hike cycle, with a median return of 30% for the S&P 500 during the five rate hike cycles starting in 1989.

In addition, none of those periods posted a negative return and while there was volatility as the central bank prepared the market for rising rates, the overall performance was good.

Wren does note that a question among investors is if the Fed will be too aggressive, leaving the federal funds target rate too high, especially with many expecting inflation to decelerate and growth to slow in the latter half of the year, which remains a risk, and anticpates the Fed will hike rates four times this year.

(Chuck Mikolajczak)

JOBLESS CLAIMS, HOME SALES, PHILLY FED: FASTEN YOUR SEAT BELTS (11145 EST/1645 GMT)

Data released on Thursday was the equivalent of the seat-belt sign lighting up on a crosscountry flight, accompanied by reassurances that the turbulence should shortly subside.

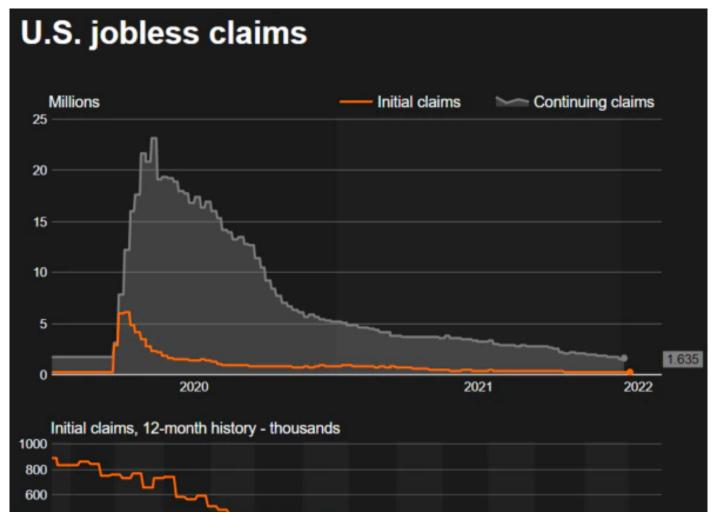
The number of U.S. workers filing first time applications for unemployment insurance **(USJOB=ECI)** defied expectations last week by jumping 24% to 286,000, the highest level in three months. **read more**

Analysts expected claims to move in the other direction, shedding 10,000 to 220,000.

"The rise in claims reflects both an increase in layoffs due to the surge in Omicron cases as well as an added boost from large seasonal adjustment factors," writes Nancy Vanden Houten, lead U.S. economist at Oxford Economics, who expects "claims to gravitate back toward the 200k level once the Omicron wave passes."

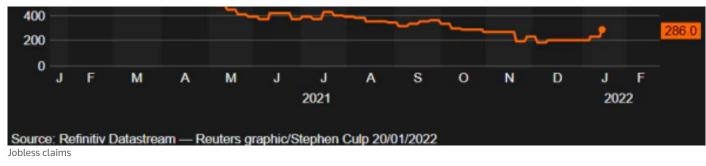
Even with last week's surprise jump, initial claims remain near the upper end of the range associated with healthy labor market churn.

Ongoing claims **(USJOBN=ECI)**, reported on a one-week delay, also rose more than anticipated, growing by 5.4% to 1.635 million - a level which is still below the pre-pandemic level of about 1.7 million.



https://www.reuters.com/markets/asia/live-markets-lower-your-expectations-your-tech-valuations-2022-01-20/

LIVE MARKETS Lower your expectations (and your tech valuations) | Reuters



Separately, the sales of pre-owned U.S. homes **(USEHS=ECI)** tumbled in the last month of 2021 by 4.6% to a 6.18 million seasonally adjusted annualized rate (SAAR), according to the National Association of Realtors (NAR). **read more**

While demand remains robust, inventory of homes on the market remains depleted, dropping to a record low 1.8 months supply from 2.1 months in November.

Single homes on the market are even more scarce, dropping to 1.7 months supply.

"December saw sales retreat, but the pull back was more a sign of supply constraints than an indication of a weakened demand for housing," tweeted Lawrence Yun, chief economist at NAR.

Wednesday's report from the Mortgage Bankers Association, showing an increase in applications for loans to purchase homes even as interest rates are on the rise, suggests potential buyers are eager to ink the contract before rates drift any higher.

"Anticipation of higher mortgage rates could provide a lift to home sales over coming months but tight inventories and elevated prices will remain a constraint for buyers," says Rubeela Farooqi, chief U.S. economist at High Frequency Economics.



https://www.reuters.com/markets/asia/live-markets-lower-your-expectations-your-tech-valuations-2022-01-20/



Existing home sales

Brighter economic news came courtesy of the Philadelphia Federal Reserve, which showed manufacturing activity expanding at a more robust pace than economists anticipated.

The Philly Fed Business index **(USPFDB=ECI)** jumped 7.8 points to a reading of 23.2, leapfrogging past the even 20 consensus.

The surge was driven by new orders and shipments, but the headline was held in check by slower delivery times and employment.

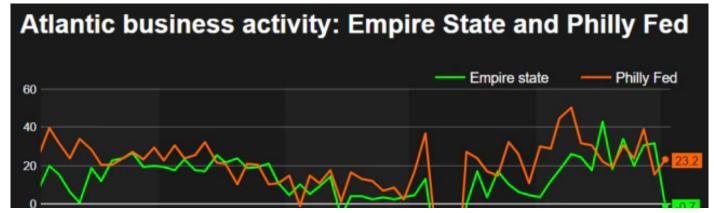
Perhaps the worst bit of news in the report was the 6.4 point increase in prices paid, suggesting that while supply chain issues might be on the wane, the resulting inflation is still peaking.

"The uptick in the Philly Fed index is a pleasant surprise after the plunge in the Empire State index," says Ian Shepherdson, chief economist at Pantheon Macroeconomics.

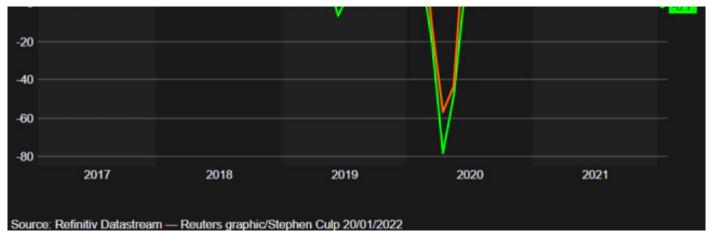
"On the supply side, unfilled orders rebounded but failed to reverse all the December drop, while the delivery times index, which is less volatile, fell to a four-month low," Shepherdson added. "Supply-chain pressures remain intense, but they appear not to be worsening further."

As Shepherdson points out, the report stands in stark contrast with Tuesday's Empire State print, which showed manufacturing in New York plunging into contraction territory for the first time in since June 2020.

A Philly Fed/Empire State reading above zero indicates expanded activity over the previous month.



LIVE MARKETS Lower your expectations (and your tech valuations) | Reuters



Philly Fed

Wall Street is in recovery mode in late morning trading. All three major U.S. indexes are sharply higher, with the tech-laden Nasdaq **(.IXIC)** enjoying a comfortable lead.

(Stephen Culp)

EUROPEAN BANKS: GREAT EXPECTATIONS AHEAD OF Q4 (1011 EST/1511 GMT)

Betting on the recovery of European banks has proved a mighty popular and lucrative trade, with the sector's index doubling since the November 2020 vaccine breakthrough, and then most of the world's central banks entering a tightening cycle.

The consensual "buy" rating on the sector seems here to stay unless a dramatic and nasty trend emerges from the earnings season.

Most of the banks listed on the pan-European STOXX are expected to report Q4 2021 results in February and the prospects are pretty good.

The broad financial sector as defined by Refinitiv is expected to show profits jumped 61.9% yearover-year, even higher that the average 48.6% seen for the STOXX 600.

In a note published today, Citi analysts provided clients with a rather long list of reasons to believe in European lenders:

1) The Fed will hike rates this year and the ECB should follow suit from 2023.

2) The direction of travel for yields is up

3) Rotation towards value stocks should provide a boost

4) Banks are trading on a discount both on their own historic average and against the broader market

5) Return on tangible equity is rising toward the cost of capital

6) Dividends and buybacks are on the way up

Here's the latest Refinitiv data for the different sectors of the STOXX 600:

Q4 2021: EARNINGS GROWTH RATES

Exhibit 6A. STOXX 600: Q4 2021 Earnings Growth (Based on 316 constituents with data in both current and year-ago period)

Sector	Earnings €B 21Q4	Earnings €B 20Q4	Growth €B 21Q4	Growth % 21Q4
Basic Materials	8.6	4.9	3.7	74.6%
Consumer Cyclicals	10.3	9.3	1.0	10.6%
Consumer Non-Cyclicals	4.9	4.7	0.3	5.9%
Energy	16.3	3.9	12.3	312.1%
Financials	25.0	15.4	9.5	61.9%
Healthcare	19.0	17.3	1.7	10.0%
Industrials	9.5	5.6	4.0	71.7%
Technology	9.8	7.6	2.2	29.4%
Real Estate	1.0	1.2	-0.2	-13.1%
Utilities	4.5	3.5	1.1	30.3%
STOXX 600	109.0	73.4	35.6	48.6%

Source: Refinitiv I/B/E/S data

er

(Julien Ponthus)

U.S. STOCKS SNAP BACK IN EARLY TRADE (0957 EST/1457 GMT)

Wall Street's main indexes are higher on Thursday as results from American Airlines and Travelers kept the positive momentum going for the fourth-quarter earnings season, a day after the tech-heavy Nasdaq index plunged into correction territory.

This, as the U.S. 10-Year Treasury yield , has now deflated to the 1.8300% area after hitting a high of 1.9020% on Wednesday. With this, growth (.IGX) is enjoying its best day vs value (.IVX) in more than a month.

LIVE MARKETS Lower your expectations (and your tech valuations) | Reuters

Indeed, tech **(.SPLRCT)**, and FANGs **(.NYFANG)** are among outperformers in the early going. NYFANG index member Netflix will be reporting earnings after the close.

Meanwhile, as the Nasdaq Composite (.IXIC) attempts to recover, it faces resistance at its 200day moving average, which now resides at about 14,750.

Here is where markets stand in early trade:

RIC	Name		Last	Pct. Chng 🔻	Net. Chng	Ask
.NYFANG	NYSE FANG+TM	-	7150.08	2.33 %	+162.54	
.IXIC	NASDAQ COMPOSITE	-	14559.272	1.53 %	+219.017	
.SPX	S&P 500 INDEX	-	4579.75	1.036675 %	+46.99	
.DJI	DJ INDU AVERG		35368.98	0.97 %	+340.33	
.DJT	DJ TRANS AVERAGE		15729.09	0.90 %	+141.01	
.RUT	RUSSELL 2000 IND	-	2080.8281	0.8748 %	+18.0447	
.SOX	SEMICONDUCTOR		3627.341	0.42 %	+15.155	
.SPXBK	S&P 500 BANKS		432.30	0.24 %	+1.03	
GICS Sectors	¢					
.SPLRCT	S&P INFO TECH		2843.60	1.60 %	+44.72	
.SPLRCD	S&P CONS DISCR		1507.94	1.28 %	+19.10	
.SPLRCL	S&P 500 CSrv		259.16	1.25 %	+3.20	
.SPLRCR	SP500 Real Est	-	299.31	0.85 %	+2.51	
.SPLRCU	S&P UTILITIES		352.92	0.78 %	+2.73	
.SPXHC	S&P 500 HEALTH		1546.36	0.77 %	+11.79	
.SPSY	S&P FINANCIAL	A	657.40	0.74 %	+4.84	
.SPLRCI	S&P INDS		879.84	0.58 %	+5.04	
.SPLRCS	S&P CONSSTP NDX	-	801.96	0.54 %	+4.29	
.SPLRCM	S&P MAT NDX		549.65	0.06 %	+0.32	
.SPNY	S&P ENERGY NDX	-	490.63	-0.02 %	-0.09	
Other 🌣						
BTC=BTSP	Bitstamp LON		43036.20	3.25 %	+1352.99	
XAU=	GOLD	-	1846.1000	0.33 %	+6.1400	
CLcv1	LIGHT CRUDE FEB2	A	86.94	-0.02 %	-0.02	
US10YT=RR	US 10Y T-NOTE		95*29	-0.05 %	-0*01½	1.839
=USD	USD INDEX		95.523	-0.081 %	-0.077	
.VIX	MKT VOLTLTY NDX	-	22.30	-6.498952 %	-1.55	

earlytrade01202022

(Terence Gabriel)

S&P 500: ENOUGH ALREADY? (0900 EST/1400 GMT)

In the 11 trading days from its January-3 record close, the S&P 500 index **(.SPX)** has declined 5.5%. **read more**

Meanwhile, the 5-day moving average of the CBOE equity put/call (P/C) ratio, which can be viewed as a contrarian measure of sentiment, rose to 59% on Wednesday, or its highest level since a 59.2% reading on May 14 of last year. That high was just after the SPX completed a 4% slide, although in that case, over just three trading days:



SPXPC01222022

So far, in premarket trade on Thursday, equity index futures are higher , and the P/C measure is ticking down to 58%.

Of note, since bottoming at 40.2% in June 2020, the P/C measure has ranged between high-30% and low-60% readings. If this pattern is to continue, then the measure could now be signaling that market sentiment may have become sufficiently bearish. If so, the SPX may have found, or could be very close to, a low of some form.

However, also of note, for around 20 years, from 2000 to 2020, the measure's range was mostly in the 50% to 90% area. It has only been post the COVID-crash, that the P/C measure's range

Register

has shifted down to similar levels that led up to the tech-bubble peak in 2000.

Therefore, traders will be watching to see if the P/C measure is to oscillate back down toward, or below, 40%. read more

A breakout much above the low-60% area, however, may signal panic. The measure peaked at 105% on March 17, 2020, in what would prove to be a more than 30% S&P 500 collapse.

(Terence Gabriel)

FOR THURSDAY'S LIVE MARKETS' POSTS PRIOR TO 0900 EST/1400 GMT - CLICK HERE: read more

Register now for FREE unlimited access to Reuters.com

Terence Gabriel is a Reuters market analyst. The views expressed are his own

Our Standards: The Thomson Reuters Trust Principles.

More from Reuters



Read Next



European Markets

Gold gains as weaker dollar, Ukraine tensions boost appeal

Asian Markets

LIVE MARKETS Fed could lean more on balance sheet reduction as yield curve flattens

Asian Markets

Argentina's Fernandez set for China, Russia tour after IMF accord

Asian Markets

LIVE MARKETS Just how much French M&A is on hold?



Daily Briefing

Subscribe to our daily curated newsletter to receive the latest exclusive Reuters coverage delivered to your inbox.

Sign up

Get

on

insights

helping

build,

better

advisors Sponsored by

evenments

portfolios

LIVE MARKETS Lower your expectations (and your tech valuations) | Reuters

Sponsored Content



Earn cash with a new

Citigold®

relationship

and Sponsored by

ERGHIGEd O

activities.



Places To Shop

Dianomi

No	The Huge
Offense,	Electric
But	Vehicle
These	Story
Big	Everyone's Sponsored by
Retailers by	Sponsbred by Missinghancial
Aren/II/ise	Research
The	
Cheapest	

Asian Markets

India unveils higher spending for infrastructure in growth budget

Asian Markets · February 1, 2022 · 8:07 AM EST

India unveiled on Tuesday a bigger budget of 39.45 trillion rupee (\$529.7 billion) for the coming

fiscal year, stepping up investment on highways and affordable housing to put growth on a

firmer footing as the economy recovers from the pandemic.

Asian Markets

Japan's Nomura Q3 net profit drops 39% as pandemic-era trading boom slows 2:47 AM EST

Asian Markets

UAE bourses in red on corporate taxes, geopolitical tensions 2:47 AM EST

Asian Markets

LIVE MARKETS Fed could lean more on balance sheet reduction as yield curve flattens 10:30 AM EST

Asian Markets

Argentina's Fernandez set for China, Russia tour after IMF accord 10:29 AM EST

LIVE MARKETS Lower your expectations (and your tech valuations) | Reuters

Sponsored Content





1	
2	
V	
1	Neuroscient Company, Inc. NML 5 827537 Co. Deritory DEPI File Landers Lis 00000 2 Mill2 million Comp

Dianomi

Act now
to earn
up to
\$1,500 Sponsored by with
required
activities JS
Member
FDIC.

The #1 Advisors: Options Consider a Trade strategy to Used by further Pros to deepen sponsored by **Grow**ored by elient Smallins Accounts.

DEPENDENT OF AN AND AND AND AND AND AND AND AND AND
How Can
You
Consolidate
Credit Card

Debt? See

Personalby

Loan/Rates

relationship:

"Move

by early

2022," Sponsored

Wellaikin

Streets

legend

warns

your

Sponsored Content

7





The Huge **EV Story** Everyone's Missing

Sponsored by Empire Financia Research

Principles money for Successful Sponsored by Sponsore Long-J.P. Morgan Term Investinght



Dianomi

```
These
Nerd-
Approved
Checking
Accounts
Sponsered by
WeithVallet
Perks
```

Sponsored Content



Searching for unicorns? OurCrowd members baye seen **21**rCrowd



Wondering Do You where to Enough To invest **Retire?** \$1,000 Use Our right now? **Free**sored by Sponsored by Retiremental The Motley Fool Calculator.

Have



Dianomi

2022 Investment Outlook: Macro scenarios Sponsored by andco portfolio implications

Investigations	Latest Home Media Videos Pictures Graphics	
----------------	--	--

About Reuters

About Reuters

Careers

Reuters News Agency

Brand Attribution Guidelines

Reuters Leadership

Reuters Fact Check

Reuters Diversity Report

Stay Informed

Download the App

Newsletters

Information you can trust

Reuters, the news and media division of Thomson Reuters, is the world's largest multimedia news provider, reaching billions of people worldwide every day. Reuters provides business, financial, national and international news to professionals via desktop terminals, the world's media organizations, industry events and directly to consumers.

Follow Us



Thomson Reuters Products

Westlaw

Build the strongest argument relying on authoritative content, attorney-editor expertise, and industry defining technology.

Onesource

The most comprehensive solution to manage all your complex and ever-expanding tax and compliance needs.

Checkpoint

The industry leader for online information for tax, accounting and finance professionals.

Refinitiv Products

Refinitiv Workspace

Refinitiv Data Catalogue

Refinitiv World-Check

Access unmatched financial data, news and https://www.reuters.com/markets/asia/live-markets-lower-your-expectations-your-tech-valuations-2022-01-20/

Browse an unrivalled portfolio of real-time and Screen for heightened risk individual and entities

LIVE MARKETS Lower your expectations (and your tech valuations) | Reuters

content in a highly-customised workflow experience on desktop, web and mobile.

historical market data and insights from worldwide sources and experts.

globally to help uncover hidden risks in business relationships and human networks.

Advertise With Us Advertising Guidelines

All quotes delayed a minimum of 15 minutes. See here for a complete list of exchanges and delays.

Cookies Terms of Use Privacy Digital Accessibility Corrections Site Feedback

© 2022 Reuters. All rights reserved